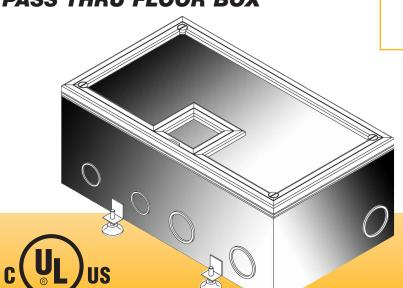
# PASS THRU FLOOR BOX





Scrub water approved for carpet, tile, and wood floors!

## DESCRIPTION

The FL-700 floor box is designed for conference rooms, auditoriums, classrooms, etc. where it may be necessary to pass cables thru the box without interfering with the various connectors. This simplifies installation of wiring when a group of boxes must be connected in series. The pass thru route is front to back. The FL-700 is used on carpeted floors over concrete. This floor box provides a practical and safe solution for easy access to cables and connector plates. The lift-off section of the cover allows full access to internal cables and connector plates while a smaller, hinged trapdoor flips back to create a cable exit. All cables can be stored within the box when they are not in use, allowing unencumbered travel in the area.

The sturdy 11 gauge steel cover is installed flush with the floor. The low profile edging is 1/4" high and is available in brass or aluminum. When the box is not in use, only the elegant, hand mitered carpet edge is visible.

Inside the FL-700, one angled bracket is provided for cable connections with ample clearance for cable connectors.

The angled brackets provide two single and one triple gang opening, which are all isolated for maximum safety.

The FL-700 is extremely sturdy (steel and welded construction) and has been designed to fit the needs of power, audio, video, telecommunications, and data applications.

Note: When this box is used on grade, it should be encased in concrete to prevent contact with the grade. To ensure compliance, we recommend using the FSR Pour Pan Accessory.

## **SPECIFICATIONS**

Size: Box: 8" x 14" x 5 1/4"

Cover: 7" x 13 1/8" x 1/8" Material - 1/8" steel

Edging: Height: 1/4" in beveled or square profiles

Material: Brass or Aluminium

Weight: Box: 18 lbs.

Cover: 5 1/2 lbs.

Knockouts: Six, either 1/2" or 3/4"

Eight, either 1" or 1-1/4"

### ORDERING INFORMATION

FL-700 - Requires Cover and Back Box	
Covers - UL Scrub Water Rated for Tile and Carpet Installations	
FL-700-BLP-C	1/4" Beveled Brass Carpet Flange (Lift off door)
FL-700-BSQ-C	1/4" Square Brass Flange (Lift off door)
FL-700-SLP-C	1/4" Beveled Aluminum Carpet Flange (Lift off door)
FL-700-SSQ-C	1/4" Square Aluminum Flange (Lift off door)
Covers - Not Scrub Water Rated (Non UL)	
FL-700-BLK-C	(No Flange) With Hinged Door in Black Sandtex
FL-700-OAK-C	(No Flange) With Hinged Door in Lt. Oak Sandtex
Back boxes - UL Listed - Includes Steel Construction Cover	
FL-700 Bottom	FL-700 Back Box - 5 1/4" Deep

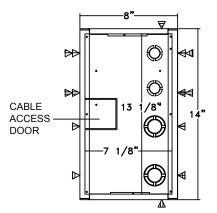
### FSR Inc.

244 Bergen Boulevard, Woodland Park, NJ 07424 Phone: 973.785.4347 · Fax: 973.785.4207 Web: www.fsrinc.com · E-mail: sales@fsrinc.com

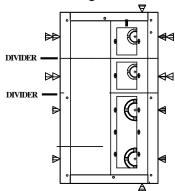
Order Desk: 1-800-332-FSR1

# FL-700 INTERNAL BRACKET ARRANGEMENT

Top View with Door Location



Top View with Bracket Arrangement



TEMPORARY COVER

SPACER ANGLES

FL-700
FLOOR BOX

NOTE: ( $\triangleright$ ) 1" - 1 1/4" KNOCKOUT LOCATIONS ( $\triangleright$ ) 1/2" - 3/4" KNOCKOUT LOCATIONS

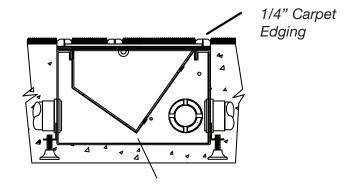
Side View Showing Internal Bracket Placement

The Internal Mounting Brackets Accommodate

2 - Single Gang Plates

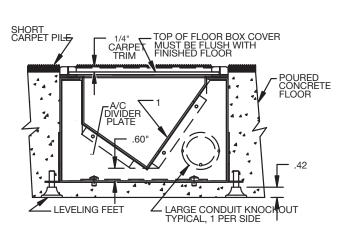
1 - Three Gang Plate

Depth of box in 51/4"



Cable pass through

#### Installation Cross Section



(2) 1/2" & 3/4"
CONDUIT KNOCKOUTS,
TYPICAL FOR FRONT
BOTTOM, AND BACK

(2) 1" & 1-1/4"
CONDUIT KNOCKOUTS,
TYP. FOR 2 SIDES
CONDUIT KNOCKOUTS,
TYP. FOR 2 SIDES
CONDUIT KNOCKOUTS,
TYPICAL FOR FRONT,
BOTTOM, AND BACK

DIRECTION OF VIEW
OF CROSS SECTION

Specifications are subject to change without notice.









