



NEW "TOOL-LESS" COVER DESIGN!

The cable access door can be easily removed by lifting the integrated U-Access handle to quickly access the interior compartment, connectors, and cables.

- 11-gauge steel temporary construction cover included
- 11-gauge finished steel cover with choice of carpet edging
- Mitered brass or aluminum carpet edging .5" or .25" high
- Stainless steel compression latches
- Lift-off full access door

Scrub water approved for carpet, tile, and wood floors!

DESCRIPTION

Our FL-500P Floor Boxes combine rugged construction and an elegant design for use in carpet, tile, or wood covered floors over poured concrete applications. This makes it the perfect floor box for ballrooms, meeting rooms, public spaces, and high traffic areas. There is ample compartment room to accommodate power, audio, video, telecommunications, and data in one elegant and practical box.

There are a variety of covers to choose from. Options include integrated carpet edging, flat covers for non-carpeted, bare floor applications, and different finishes. The lift-off section of the cover allows full access to internal connector plates and stored cables. The hinged cable exit door flips back to allow the cover to remain in place after connections are made and cables are routed through it. The 0.25" and 0.5" raised edge style and solid covers are UL scrub water approved.

The innovation continues to the "transformable" box bottom. The FL-500P's internal brackets can be arranged to provide numerous options for both high and low voltage standard gang openings, making it the most flexible and easiest to install floor box available. Removable center dividers make passing cables through the various compartments a snap. Integral "Easy Pour" leveling feet are standard on all of the boxes. Several box depths are available. The 3" through 10" deep boxes are UL listed.

The unit includes all of the necessary internal plates and brackets to make "pre" and "post" pour compartment changes quick and easy. Using this system, both high and low voltage gang configurations, along with line voltage compartment isolation, can be implemented "on the fly". This makes just about any cabling / connector scenario possible.

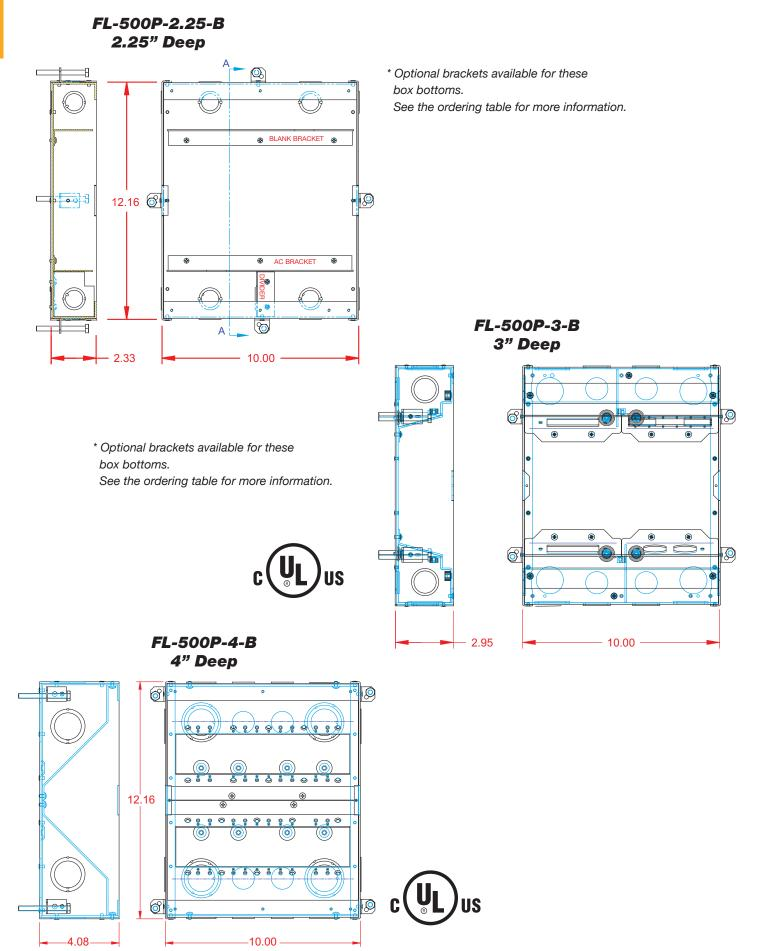
SPECIFICATIONS

Size:	Box: Cover:	10" x 12" x depth 10.5" x 12.5" x .125"
Flanging:	0	.25" or .5" Brass or Aluminum Flat and Solid Covers also available

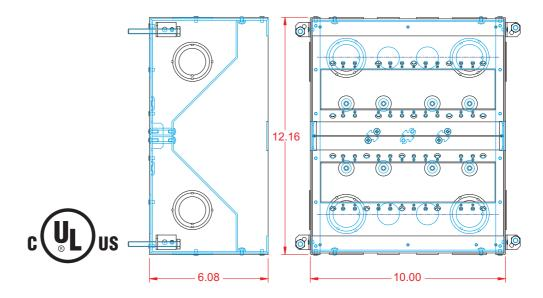
KNOCKOUT SPECIFICATIONS

FL-500P-2.25"				
KO trade size	Qty/Box			
1/2" / 3/4" Concentric	12			
FL-500P-3"				
KO trade size	Qty/Box			
3/4"	4			
1"	4			
3/4" / 1" Concentric	8			
1" / 1-1/4" Concentric	4			
FL-500P-4"				
KO trade size	Qty/Box			
3/4"	8			
1.00" / 1-1/4" Concentric	4			
1.00" / 1-1/4" / 1-1/2" Concentric	8			
FL-500P-6" thru 10"				
KO trade size	Qty/Box			
3/4"	8			
1.00" / 1-1/4" / 1-1/2" Concentric	12			

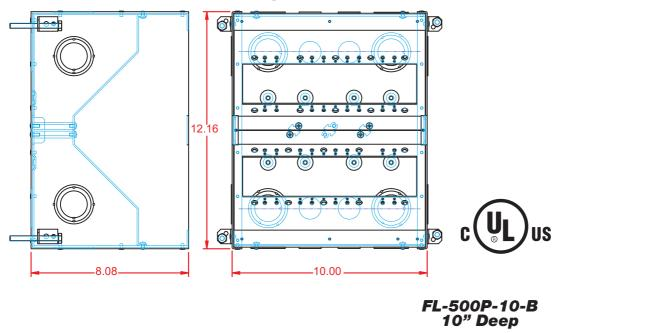
BOX BOTTOM DETAIL DRAWINGS



FL-500P-6-B 6" Deep



FL-500P-8-B 8" Deep



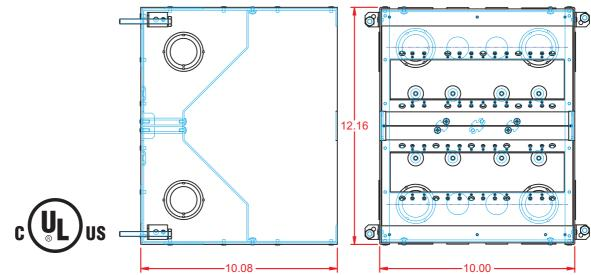


PLATE CONFIGURATIONS

The box contains two identical brackets and either side can be configured as shown using the included parts.

Plate Configuration 1-2





Plate Configuration 3-1





Plate Configuration 2-2

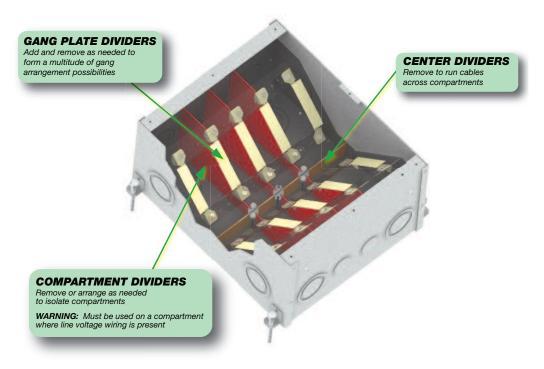
a



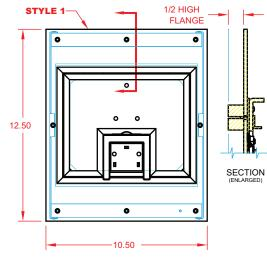
*Decora plates shown for reference only.

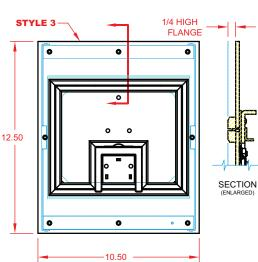
FL-500P "TRANSFORMABLE" BOX BOTTOM

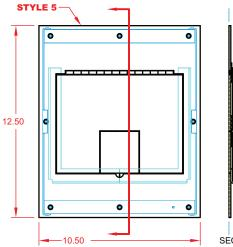
Only on 4" through 10" box bottoms.

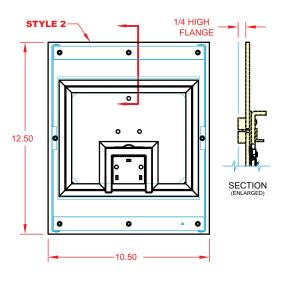


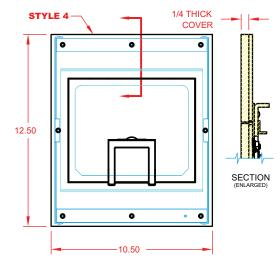
COVER DETAIL DRAWINGS











STYLE	DESCRIPTION
1	1/2" SQUARED FLANGE FOR CARPET OR TILE
2	1/4" SQUARED FLANGE FOR CARPET OR TILE
3	1/4" BEVELED FLANGE FOR CARPET
4	SOLID COVER, NO FLANGE**
5	SOLID COVER, NO FLANGE, HINGED**

**Note: Cover Shim Kit (FL-500-CSK) may be required to set the height of box "Pre-Pour" so the top of Finish Cover matches top of finished floor.

SECTION

COVER OPTIONS



Industrial carpet installed using 1/4" beveled aluminum edging on cover

NEW



Available in brass, aluminum or painted edging to compliment floor covering.

Not all cover color options are pictured. See the ordering table below for additional options.

Floor Box Covers and box bottom ordering information

FL-500P – Requires ordering Cover and box bottom separately Part # Description U-Access Covers - UL Scrub Water Rated for Tile and Carpet Installations FL-500P Cover With 1/2" Brass Square Flange (Lift off door) FL-500P-B-C U-Access FL-500P-BLP-C I I-Access FL-500P-FL-P3"-D FL-P3"-D FL-P3"-61 FL-P3"-B

MMS-FL5 FL-GRD2 FL-GRD4 4" Grade Mounting Kit **Optional Shim Kit****





MADE IN

THE USA

Specifications are subject to change without notice.







The new U-Access cover design features a handle to easily lift the cover. All corner fasteners have been removed.



See a larger view at bit.ly/1aKZzT6 or scan this QR Code



P-BLP-C U-Access	FL-500P Cover With 1/4" Brass Beveled Flange (Lift off door)				
P-BSQ-C U-Access	FL-500P Cover With 1/4" Brass Square Flange (Lift off door)				
P-S-C U-Access	FL-500P Cover With 1/2" Aluminum Square Flange (Lift off door)				
P-SLP-C U-Access	FL-500P Cover With 1/4" Aluminum Beveled Flange (Lift off door)				
P-SSQ-C U-Access	FL-500P Cover With 1/4" Aluminum Square Flange (Lift off door)				
P-PLP-GRY-C U-Access	FL-500P Cover with 1/4" Painted Beveled Flange - Gray (Lift off door)				
P-PLP-CLY-C U-Access	FL-500P Cover with 1/4" Painted Beveled Flange - Clay (Lift off door)				
P-PLP-BLK-C U-Access	FL-500P Cover with 1/4" Painted Beveled Flange - Black (Lift off door)				
U-Access Covers - UL Scrub Water Rated - No Carpet Trim**					
P-SLD-ALM-C U-Access**	FL-500P Solid Cover w/ Cable Exit (No Flange) - Aluminum				
P-SLD-BLK-C U-Access**	FL-500P Solid Cover w/ Cable Exit (No Flange) - Black	** Shim kits may be required.			
P-SLD-CLY-C U-Access**	FL-500P Solid Cover w/ Cable Exit (No Flange) - Clay				
P-SLD-GRY-C U-Access**	FL-500P Solid Cover w/ Cable Exit (No Flange) - Gray				
Covers					
P-BLK-C	Cover (No Flange) With Hinged Door in Black Sandtex				
P-OAK-C	Cover (No Flange) With Hinged Door in Lt. Oak Sandtex				
P-SS-C	Stainless Steel Cover (No Flange) with Hinged Door				
Bo	x Bottom - UL Listed - Includes Steel Construction Cover				
P-2.25-B	FL-500P box bottom - 2.25" Deep (Different Internal Brackets) (Not UL)				
P-3-B	FL-500P box bottom - 3" Deep 4 x 1-Gang Areas				
P-4-B	FL-500P box bottom - 4" Deep				
P-6-B	FL-500P box bottom - 6" Deep				
P-8-B	FL-500P box bottom - 8" Deep				
Р-10-В	FL-500P box bottom - 10" Deep				
Optional Box Bottom Brackets					
2-2.25-Decora	2 Decora Openings (No Divider) Replaces Blank Plate (2.25" Box Only)				
P-4-3G	3 Single Gang Openings (No Divider) Replaces 4G Plate (4" Box Only)				
P-6-3G	3 Single Gang Openings (No Divider) Replaces 4G Plate (6" Box Only)				
DECORA	Optional Bracket For FL-500P/600P 3" - Decora opening				
DUPLEX	Optional Bracket For FL-500P/600P 3" - Duplex opening				
6IPS	Optional Bracket For FL-500P/600P 3" - 6-IPS opening				
BLANK	Optional Bracket For FL-500P/600P 3" - Blank plate				
Optional Manufacturers Specific Mounting Brackets					
_500/540P-4	Crestron DM-TX-200-C-2G Wallplate Mounting Bracket w/Blank Plate (4" deep box only)				
Pour Pan Accessories					
2	2" Grade Mounting Kit				
1	4" Grade Mounting Kit				



244 Bergen Boulevard, Woodland Park, NJ 07424 Phone: 973.785.4347 · Fax: 973.785.4207 Web: www.fsrinc.com · E-mail: sales@fsrinc.com LIT1047K