



- 11-gauge steel temporary construction cover included
- 11-gauge finished steel cover with choice of carpet edging
- Mitered brass or aluminum carpet edging .5" or .25" high
- Stainless steel compression latches
- Lift-off full access door
- Leveling feet

Scrub water approved for carpet, tile, and wood floors!

DESCRIPTION

Our FL-500P Floor Boxes combine rugged construction and an elegant design for use in carpet, tile or wood covered floors over poured concrete applications. This makes it the perfect floor box for ballrooms, convention spaces and high traffic areas. There is ample compartment room to accommodate power, audio, video, telecommunications and data in one elegant and practical box.

There are a variety of covers to choose from. Options include integrated carpet edging, flat covers for non-carpeted, bare floor applications and different finishes. The lift-off section of the cover allows full access to internal connector plates and stored cables. The hinged cable exit door flips back to allow the cover to remain in place after connections are made and cables are routed through it. The 0.25" and 0.5" raised edge style and solid covers are UL scrub water approved.

The innovation continues to the "transformable" back box. The FL-500P's internal brackets can be arranged to provide numerous options for both high and low voltage standard gang openings making it the most flexible and easiest to install floor box available. Removable center dividers make passing cables through the various compartments a snap. Integral "Easy Pour" leveling feet are standard on all of the back boxes. Several box depths are available. The 3" through 10" deep boxes are UL listed.

The unit includes all the necessary internal plates and brackets to make "pre" and "post" pour compartment changes quick and easy. Using this system, both high and low voltage gang configurations along with line voltage compartment isolation can be implemented "on the fly". This makes just about any cabling/ connector scenario possible.

SPECIFICATIONS

Size: Box: 10" x 12" x depth

Cover: 10.5" x 12.5" x .125"

Edging: Height: .25" or .5"

Material: Brass or Aluminum

Flat and Solid Covers

also available

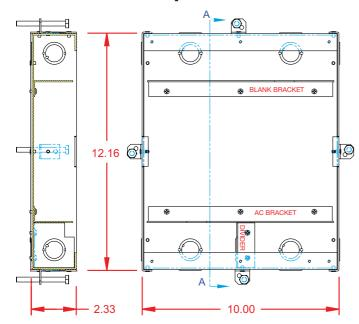
KNOCKOUT SPECIFICATIONS

FL-500P-2.25"		
KO trade size	Qty/Box	
1/2" / 3/4" Concentric	12	
FL-500P-3"		
KO trade size	Qty/Box	
3/4"	4	
1"	4	
3/4" / 1" Concentric	8	
1" / 1-1/4" Concentric	4	
FL-500P-4"		
KO trade size	Qty/Box	
3/4"	8	
1.00" / 1-1/4" Concentric	4	
1.00" / 1-1/4" / 1-1/2" Concentric	8	
FL-500P-6" thru 10"		
KO trade size	Qty/Box	
3/4"	8	
1.00" / 1-1/4" / 1-1/2" Concentric	12	

41065 LIT1047G

BACK BOX DETAIL DRAWINGS

FL-500P-2.25 2.25" Deep

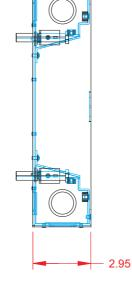


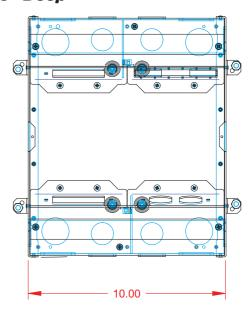
* Optional brackets available for these back boxes. See the ordering table for more information.

FL-500P-3 3" Deep

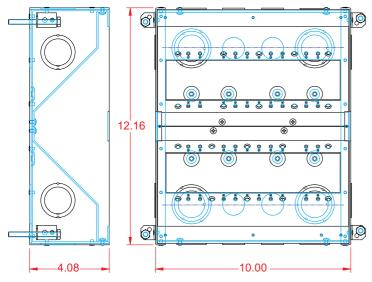
* Optional brackets available for these back boxes. See the ordering table for more information.





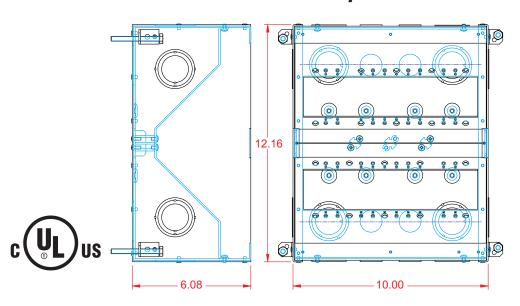


FL-500P-4 4" Deep

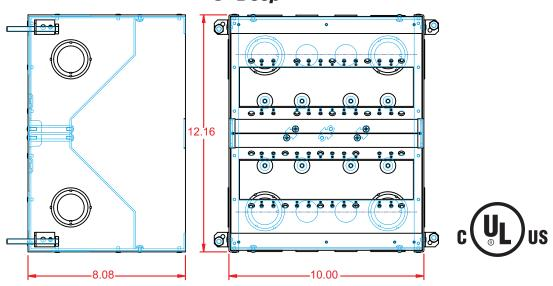




FL-500P-6 6" Deep



FL-500P-8 8" Deep



FL-500P-10 10" Deep

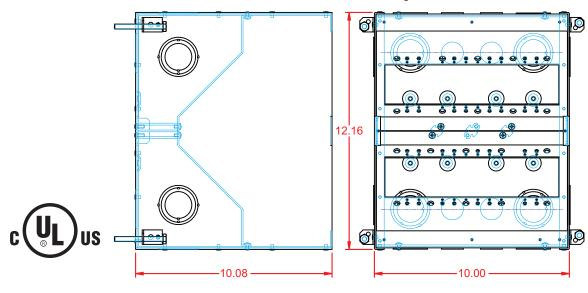


PLATE CONFIGURATIONS

The box contains two identical brackets and either side can be configured as shown using the included parts.

Plate Configuration 1-2



Plate Configuration 1-3



Plate Configuration 2-2



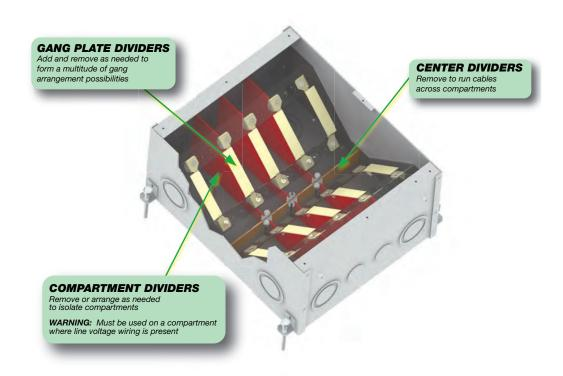
Plate Configuration 3-1



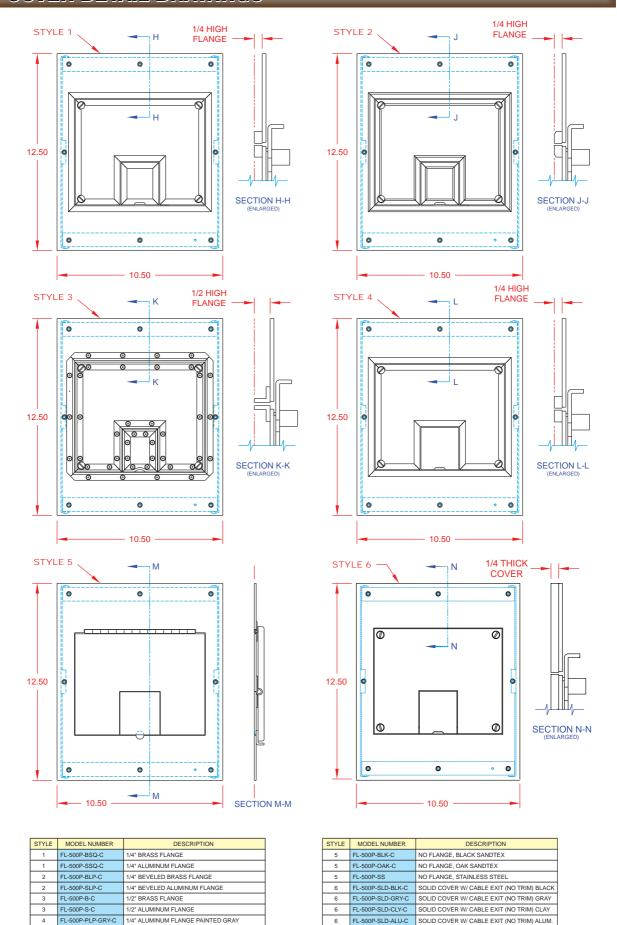
Plate Configuration 4



FL-500P "TRANSFORMABLE" BACKBOX



COVER DETAIL DRAWINGS



1/4" ALUMINUM FLANGE PAINTED CLAY

FL-500P-PLP-BLK-C 1/4" ALUMINUM FLANGE PAINTED BLACK

FL-500P-PLP-CLY-C

COVER OPTIONS



Not all cover color options are pictured. See the ordering table below for additional options.

Floor Box Covers and Back Boxes ordering information

FL-500P - Requires ordering Cover and Back Box separately

Part #	Description	
Covers - UL Scrub Water Rated for Tile and Carpet Installations		
FL-500P-B-C	Cover With 1/2" Brass Carpet Flange (Lift off door)	
FL-500P-BLP-C	Cover With 1/4" Brass Carpet Flange (Lift off door)	
FL-500P-BSQ-C	Cover With 1/4" Square Brass Flange (Lift off door)	
FL-500P-S-C	Cover With 1/2" Aluminum Carpet Flange (Lift off door)	
FL-500P-SLP-C	Cover With 1/4" Aluminum Carpet Flange (Lift off door)	
FL-500P-SSQ-C	Cover With 1/4" Square Aluminum Flange (Lift off door)	
FL-500P-PLP-GRY-C	Cover with 1/4"Painted Carpet Flange - Gray (Lift off door)	
FL-500P-PLP-CLY-C	Cover with 1/4"Painted Carpet Flange - Clay (Lift off door)	
FL-500P-PLP-BLK-C	Cover with 1/4" Painted Carpet Flange - Black (Lift off door)	
Covers - UL Scrub Water Rated - No Carpet Trim		
FL-500P-SLD-BLK-C	Solid Cover w/ Cable Exit (No Trim) Black	
FL-500P-SLD-GRY-C	Solid Cover w/ Cable Exit (No Trim) Gray	
FL-500P-SLD-CLY-C	Solid Cover w/ Cable Exit (No Trim) Clay	
FL-500P-SLD-ALU-C	Solid Cover w/ Cable Exit (No Trim) Aluminum	
Covers		
FL-500P-BLK-C	Cover (No Flange) With Hinged Door in Black Sandtex	
FL-500P-OAK-C	Cover (No Flange) With Hinged Door in Lt. Oak Sandtex	
FL-500P-SS-C	Stainless Steel Cover (No Flange) with Hinged Door	
Back boxes - UL Listed - Includes Steel Construction Cover		
FL-500P-2.25-B	FL-500P Back Box - 2.25" Deep (Different Internal Brackets) (Not UL)	
FL-500P-3-B	FL-500P Back Box - 3" Deep 4 x 1-Gang Areas	
FL-500P-4-B	FL-500P Back Box - 4" Deep	
FL-500P-6-B	FL-500P Back Box - 6" Deep	
FL-500P-8-B	FL-500P Back Box - 8" Deep	
FL-500P-10-B	FL-500P Back Box - 10" Deep	
Optional Back Box Brackets		
FL-500P-2.25-Decora	2 Decora Openings (No Divider) Replaces Blank Plate (2.25" Box Only)	
FL-P3"-Decora	Decora optional plate (3" box only)	
FL-P3"-Duplex	Duplex optional plate (3" box only)	
FL-P3"-6IPS	6 IPS optional plate (3" box only)	
FL-P3"-Blank	Blank optional plate (3" box only)	

POUR PAN ACCESSORY

The FSR Pour Pan is the answer to floor box installations that are on grade. If your application is a poured concrete floor, but the box may rest on soil, rock, gravel, etc., you must first install the Pour Pan.

The Pour Pan is set into the grade below the floor box and allows concrete to flow around and under the box to prevent the floor box from contacting the grade.

The unit comes with extended length leveling feet, and the unique "pan wings" prevent the pan from shifting during the pour.

Specifications are subject to change without notice.





