



## "TOOL-LESS" U-ACCESS COVER DESIGN

The cable access door can be easily removed by lifting the integrated U-Access handle to quickly access the interior compartment, connectors, and cables.

- 11-gauge steel temporary construction cover included
- 11-gauge finished steel cover with choice of carpet edging
- Mitered brass or aluminum carpet edging .5" or .25" high
- Stainless steel compression latches
- Lift-off full access door

### Scrub water approved for carpet, tile, and wood floors!

#### DESCRIPTION

Our FL-500P Floor Boxes combine rugged construction and an elegant design for use in carpet, tile, or wood covered floors over poured concrete applications. This makes it the perfect floor box for ballrooms, meeting rooms, public spaces, and high traffic areas. There is ample compartment room to accommodate power, audio, video, telecommunications, and data in one elegant and practical box.

There are a variety of covers to choose from. Options include integrated carpet edging, flat covers for non-carpeted, bare floor applications, and different finishes. The lift-off section of the cover allows full access to internal connector plates and stored cables. The hinged cable exit door flips back to allow the cover to remain in place after connections are made and cables are routed through it. The 0.25" and 0.5" raised edge style and solid covers are UL scrub water approved.

The innovation continues to the "transformable" box bottom. The FL-500P's internal brackets can be arranged to provide numerous options for both high and low voltage standard gang openings, making it the most flexible and easiest to install floor box available. Removable center dividers make passing cables through the various compartments a snap. Integral "Easy Pour" leveling feet are standard on all of the boxes. Several box depths are available. The 3" through 10" deep boxes are UL listed.

The unit includes all of the necessary internal plates and brackets to make "pre" and "post" pour compartment changes quick and easy. Using this system, both high and low voltage gang configurations, along with line voltage compartment isolation, can be implemented "on the fly". This makes just about any cabling / connector scenario possible.

#### **SPECIFICATIONS**

Size:	Box: Cover:	10" x 12" x depth 10.5" x 12.5" x .125"
Flanging:	Height: Material:	.25" or .5" Brass or Aluminum Flat and Solid Covers also available
Max Load		
Capacities:	FL-500P U-Access Cover with 1/4" Trim: 1,300 lbs.	
	FL-500P U-Access Cover with 1/2" Trim: 1,500 lbs.	
	FL-500P solid U-Access Cover: 2,500 lbs	

#### FIRE-RESISTANT FLOOR BOXES

FSR also offers a line of larger Fire-Resistant floor boxes.



Our FL-500P-6-FRK and FL-605P-6-FRK floor solutions expand the versatility of our floor box line by providing enhanced, fireresistant versions of our existing products. Our FRK kits are UL listed and comply with UL 263 Fire Resistance Ratings.

See Lit 1458 FR Brochure for details.

# PLATE CONFIGURATIONS FOR 4" THRU 10" BOX BOTTOM

The box contains two identical brackets and either side can be configured as shown using the included parts.

# Plate Configuration 1-2





Plate Configuration 3-1



**Plate Configuration 4** 

Plate Configuration 2-2

.......

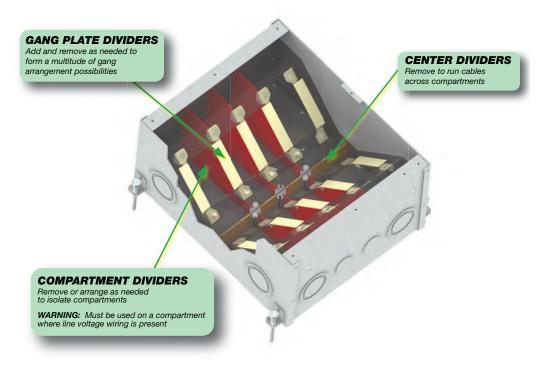
-

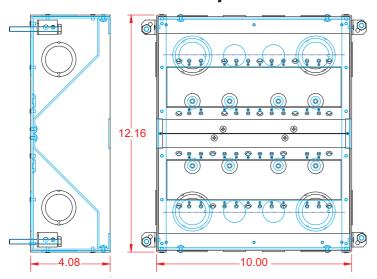


\*Decora plates shown for reference only.

# FL-500P "TRANSFORMABLE" BOX BOTTOM

Only on 4" through 10" box bottoms.





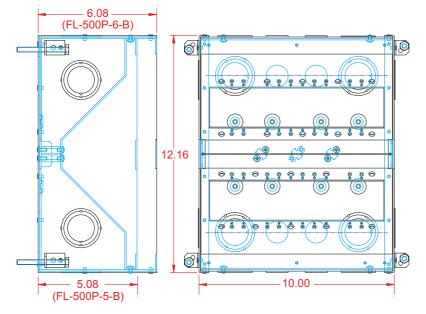
#### FL-500P-4-B 4" Deep

#### **KNOCKOUT SPECIFICATIONS**

FL-500P-4	
KO trade size	Qty/Box
3/4"	8
1.00" / 1-1/4" Concentric	4
1.00" / 1-1/4" / 1-1/2" Concentric	8



# FL-500P-5-B & 6-B 5" & 6" Deep

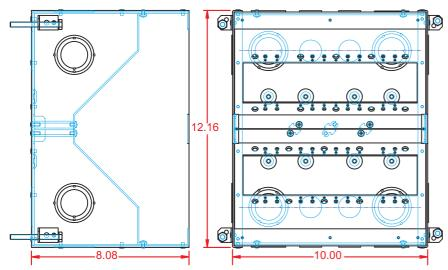


# **KNOCKOUT SPECIFICATIONS**

FL-500P-5 & FL-500P-6	
KO trade size	Qty/Box
3/4"	8
1.00" / 1-1/4" / 1-1/2" Concentric	12



# FL-500P-8-B 8" Deep



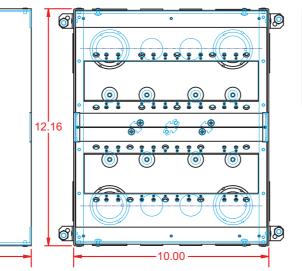
# **KNOCKOUT SPECIFICATIONS**

FL-500P-8	
KO trade size	Qty/Box
3/4"	8
1.00" / 1-1/4" / 1-1/2" Concentric	12



#### FL-500P-10-B 10" Deep

10.08

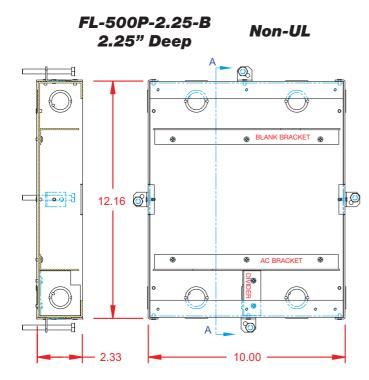


#### **KNOCKOUT SPECIFICATIONS**

FL-500P-10	
KO trade size	Qty/Box
3/4"	8
1.00" / 1-1/4" / 1-1/2" Concentric	12



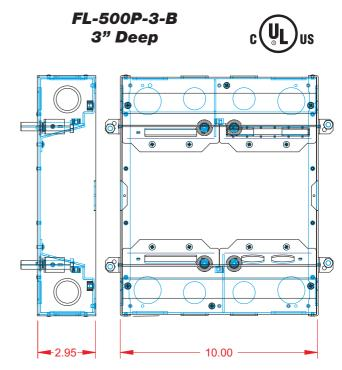
**BOX BOTTOM DETAIL DRAWINGS 2.5" THRU 3"** 



#### **KNOCKOUT SPECIFICATIONS**

FL-500P-2.25	
KO trade size	Qty/Box
1/2" / 3/4" Concentric	12

\* Optional brackets available for these box bottoms. See the ordering table for more information.

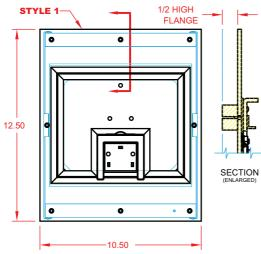


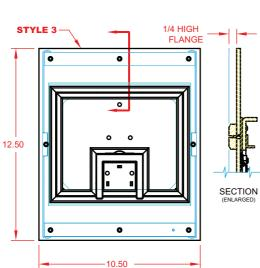
#### **KNOCKOUT SPECIFICATIONS**

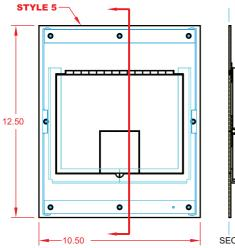
FL-500P-3	
KO trade size	Qty/Box
3/4"	4
1"	4
3/4" / 1" Concentric	8
1" / 1-1/4" Concentric	4

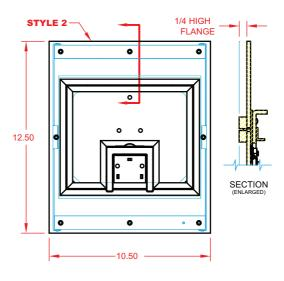
\* Optional brackets available for these box bottoms. See the ordering table for more information.

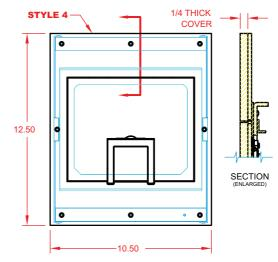
## **COVER DETAIL DRAWINGS**











STYLE	DESCRIPTION
1	1/2" SQUARED FLANGE FOR CARPET OR TILE
2	1/4" SQUARED FLANGE FOR CARPET OR TILE
3	1/4" BEVELED FLANGE FOR CARPET
4	SOLID COVER, NO FLANGE**
5	SOLID COVER, NO FLANGE, HINGED**

Additional Flange heights and colors are available. Consult factory.

\*\*Note: Cover Shim Kit (FL-500-CSK) may be required to set the height of box "Pre-Pour" so the top of Finish Cover matches top of finished floor.

SECTION

# **COVER OPTIONS**



Industrial carpet installed using 1/4" beveled aluminum edging on cover



Available in brass, aluminum or painteo edging to compliment floor covering.

Thick carpet installation using 1/2" brass edging on cover





1/4"

The new U-Access cover design features a handle to easily lift the cover. All corner fasteners have been removed.

Not all cover color options are pictured. See the ordering table below for additional options.

1/4" solid cover in anodized aluminum or painted gray, clay or black





#### Floor Box Covers and box bottom ordering information FL-500P – Requires ordering Cover and box bottom separately

Part #	Description	
UL Listed Scrub Water Rated for Tile and Carpet Installations – U-Access Covers		
FL-500P-B-C	FL-500P Cover With 1/2" Brass Square Flange (Lift off door) *Max static load 1,500 lbs	
FL-500P-BLP-C	FL-500P Cover With 1/4" Brass Beveled Flange (Lift off door) *Max static load 1,300 lbs	
FL-500P-BSQ-C	FL-500P Cover With 1/4" Brass Square Flange (Lift off door) *Max static load 1,300 lbs	
FL-500P-S-C	FL-500P Cover With 1/2" Aluminum Square Flange (Lift off door) *Max static load 1,500 lbs	
FL-500P-SLP-C*	FL-500P Hinged U-Access Cover With 1/4" Aluminum Beveled Flange *Max static load 1,300 lbs	
FL-500P-SSQ-C	FL-500P Cover With 1/4" Aluminum Square Flange (Lift off door) *Max static load 1,300 lbs	
FL-500P-PLP-GRY-C	FL-500P Cover with 1/4" Painted Beveled Flange - Gray (Lift off door) *Max static load 1,300 lbs	
FL-500P-PLP-CLY-C	FL-500P Cover with 1/4" Painted Beveled Flange - Clay (Lift off door) *Max static load 1,300 lbs	
FL-500P-PLP-BLK-C	FL-500P Cover with 1/4" Painted Beveled Flange - Black (Lift off door) *Max static load 1,300 lbs	
	UL Listed Scrub Water Rated - No Carpet Trim** – U-Access Covers ** Shim kits may be required.	
FL-500P-SLD-ALM-C**	FL-500P Solid Cover w/ Cable Exit (No Flange) - Aluminum *Max static load 2,500 lbs	
FL-500P-SLD-BLK-C**	FL-500P Solid Cover w/ Cable Exit (No Flange) - Black *Max static load 2,500 lbs	
FL-500P-SLD-CLY-C**	FL-500P Solid Cover w/ Cable Exit (No Flange) - Clay *Max static load 2,500 lbs	
FL-500P-SLD-GRY-C**	FL-500P Solid Cover w/ Cable Exit (No Flange) - Gray *Max static load 2,500 lbs	
	Flat Covers (No Flange) with Hinged Door	
FL-500P-BLK	Flat Cover in Black Wrinkle Powder Coat (maximum permissible static load is 1,000 lbs)	
FL-500P-PTSLV	Flat Cover in Silver Paint	
FL-500P-SS	Flat Cover in Stainless Steel	
FL-500P-BRS	FL-500P Cover Flat- Brass	
	ottom - UL Listed on 3" through 10" Depths - Includes Steel Construction Cover	
FL-500P-2.25-B	FL-500P box bottom - 2.25" Deep (Different Internal Brackets) (Not UL)	
FL-500P-3-B	FL-500P box bottom - 3" Deep 4 x 1-Gang Areas	
FL-500P-4-B	FL-500P box bottom - 4" Deep	
FL-500P-5-B	FL-540P box bottom - 5" Deep	
FL-500P-6-B	FL-500P box bottom - 6" Deep	
FL-500P-8-B	FL-500P box bottom - 8" Deep	
FL-500P-10-B	FL-500P box bottom - 10" Deep	
	Optional Box Bottom Brackets	
FL-500P-2.25-Decora	2 Decora Openings (No Divider) Replaces Blank Plate (2.25" Box Only)	
FL-P3"-DECORA	Optional Bracket For FL-500P/600P 3" - Decora opening	
FL-P3"-DUPLEX	Optional Bracket For FL-500P/600P 3" - Duplex opening	
FL-P3"-6IPS	Optional Bracket For FL-500P/600P 3" - 6-IPS opening	
FL-P3"-BLANK	Optional Bracket For FL-500P/600P 3" - Blank plate	
	Optional Manufacturers Specific Mounting Brackets	
MMS-FL500/540P-4	Crestron DM-TX-200-C-2G Wallplate Mounting Bracket w/Blank Plate (4" deep box only)	
	Pour Pan Accessories	
FL-GRD2	2" Grade Mounting Kit	
FL-GRD4	4" Grade Mounting Kit	
	Optional Shim Kit and Accessories**	
FL-500-CSK	Temporary and Final Cover Shim Kit	
FL-500P-SF8-C	Cover Mounting Bracket Kit for SF8-CVR-xxx 8" Round cover (not included)	
FL-500P-SF6-C	Cover Mounting Bracket for SF6-CVR-xxx 6" Round cover (not included)	

\*The FL-500P-SLP is the only model cover to currently have the U-Access Hinge. The other FL-500P hinge cover models are coming soon.





Specifications are subject to change without notice.



244 Bergen Boulevard, Woodland Park, NJ 07424 Phone: 973.998.2300 · Fax: 973.785.4207 Web: www.fsrinc.com · E-mail: sales@fsrinc.com